ORIGINAL ARTICLE



Do the invasive Fall Armyworm, *Spodoptera frugiperda* (Lepidoptera: Noctuidae), and the maize lepidopteran stemborers compete when sharing the same food?

Bonoukpoè Mawuko Sokame D· Peter Malusi · Sevgan Subramanian · Dora Chao Kilalo · Gerald Juma · Paul-André Calatayud

Received: 31 March 2021 / Accepted: 6 August 2021 © The Author(s), under exclusive licence to Springer Nature B.V. 2021

Abstract In insect communities, the outcome of intra- and inter-specific competitions for food utilisation depend primarily upon density and duration even inter-specific competitions can occur when they are not sharing the same feeding niche such as between foliar feeders and stemborers. Experimental manipulations of larval densities and the durations of common diet feeding of fall armyworm (FAW), *S. frugiperda*, and the African lepidopteran stemborers, *Busseola fusca, Sesamia calamistis* and *Chilo partellus*, were conducted to determine how the density

Supplementary Information The online version contains supplementary material available at https://doi.org/10.1007/s12600-021-00952-6.

B. M. Sokame · P. Malusi · S. Subramanian · P.-A. Calatayud International Centre of Insect Physiology and Ecology (icipe), P.O. Box 30772-00100, Nairobi, Kenya

B. M. Sokame (⊠) · D. C. Kilalo
Department of Plant Science and Crop protection,
University of Nairobi, P.O. Box, 29053 00625, Kangemi,
Nairobi, Kenya
e-mail: bsokame@icipe.org; jsokame@gmail.com

G. Juma

Department of Biochemistry, University of Nairobi, P.O. Box 30197, Nairobi -00100, Kenya

P.-A. Calatayud IRD, CNRS, Université Paris-Saclay, UMR Évolution, Génomes, Comportement et Écologie, 91198 Gif-sur-Yvette, France

Published online: 24 August 2021

and the duration of resource utilization affected larval survival and the relative growth rate (RGR) in intraand inter-specific interactions. The results showed both intra- and interspecific competitions were observed among all the four species and interspecific competition was significantly stronger between the stemborers than between the FAW and the stemborers. The results showed that multiple infestations of cereal plants with low larval densities of each species at optimum conditions will very likely prolong the coexistence between FAW and stemborers. In addition, the time partitioning of the resource use significantly influenced this coexistence.

Keywords Busseola fusca · Sesamia calamistis · Chilo partellus · intraspecifique interactions · interspecifiques interactions · competition

Introduction

The noctuid stemborers, *Busseola fusca* (Fuller) and *Sesamia calamistis* Hampson and crambid stemborer *Chilo partellus* (Swinhoe) are the key pests that attack cereal crops in eastern and southern Africa (Kfir et al., 2002; Seshu Reddy, 1998). They occur as single species or mixed multi-species communities depending on the areas altitude infesting maize and sorghum crops (Van den Berg et al., 1991; Krüger et al., 2008; Ong'amo et al., 2006; Tefera, 2004). Within these pest communities sharing the same

resource, competitive interaction frequently occurred. It has been reported that C. partellus competitively displaced B. fusca in the maize fields in South Africa (Kfir, 1997; Rebe et al., 2004). Interspecific competitions were demonstrated in artificial diet between B. fusca, S. calamistis and C. partellus with stronger competition recorded between the noctuids and the crambid than between the two noctuids (Ntiri et al., 2016). This community of stemborers might be disturbed by the recent introduction of the fall armyworm (FAW), Spodoptera frugiperda J.E. Smith (Lepidoptera: Noctuidae) from America into sub-Saharan Africa, where it has invaded most countries causing severe damage in maize fields (Goergen et al., 2016; Rwomushana et al., 2018; Sisay et al., 2018). Recent field observations from Uganda highlight the potential for displacement of stemborer populations from maize to other cereals such as Sorghum by FAW (Hailu et al., 2021). This indicates that although, on vegetative maize plants before tasseling, stemborers feed mainly into plant stems whereas FAW mainly on leaves, stemborer larvae get chance to interact with FAW larvae at young developmental stages before they migrate from the leaves to stems (Sokame et al., 2021). Sokame et al. (2020) have already reported an advantage of C. partellus over other species under temperature increases but an overall weak competition between fall armyworm and stemborers. This was attributed to a different mode of feeding compared to stemborers. The fall armyworm only fed on the diet surface avoiding boring and feeding inside the diet as compared to stemborers. However, this can change if the insect's density and the duration of feeding increase.

Both insect's density and duration of feeding have been well investigated and have been shown to be important factors regulating the growth of insect populations since they are leading to increase the interspecific interactions (Connell, 1983; Teng and Apperson, 2000; Agrew et al., 2002; Miner et al., 2005; Fordyce, 2006; Muriu et al., 2013; Delong et al., 2014).

Ntiri et al. (2017) showed on artificial diet that the interspecific competition between the stemborers, *B. fusca, S. calamistis* and *C. partellus*, increased when both the insect's density and the time of resource utilization increased. From this work done by Ntiri et al. (2017) using only stemborers, there is a need to update this study by adding this new pest (FAW) into

the system in order: (i) to determine the larval density effect on the intraspecific interaction outcomes within FAW and its interspecific interactions with *B. fusca*, *S. calamistis* and *C. partellus* when they utilize the same resource in a restricted space and (ii) to assess whether these interactions outcomes varied with time partitioning.

Materials and methods

Insects

The stemborers (B. fusca, S. calamistis and C. partellus) and fall armyworm larvae of second instar (L2) were provided by Animal Rearing and Containment Unit (ARCU) at icipe, Nairobi, Kenya for the use of the experiments. For stemborers, larvae were continuously reared on the artifical diet of Onyango and Ochieng'-Odero (1994) filled in plastic jars $(16.5 \times 9 \text{ cm})$ with about 200 ml per jar. For FAW, the neonates and first instars were first reared on maize leaves and then transferred into the same set up and artificial diet as for stemborers, where second instar was used for the experiment. After inoculation, the plastic jars were tightly sealed using perforated lids with galvanized mesh after covered them with tissue paper and kept them in the rearing room at 26 ± 1 °C, 60±5% RH., and L12 and D12 photoperiod. Each colony was rejuvenated two times a year with larvae directly collected from the field. The diet of Onyango and Ochieng'-Odero (1994) was composed of vitamins mix, maize leaf powder, brewer's yeast, bean powder, sucrose, ascorbic acid, sorbic acid, methylparaben formaldehyde. Agar ingredient was added to solidify the medium and hold the moisture.

Surrogate stems

Previous studies comparing entire maize plants with surrogate stems for stemborer larval rearing including the fall armyworm larvae showed that the surrogate stems gave higher survival rates (Ntiri et al., 2016; Sokame et al., 2020). In addition, the entire maize plants kept in the incubator deteriorated after only 5 to 7 days (Ntiri et al., 2016). Therefore, surrogate stems were justified as a better set-up to be used as well in this present study. The surrogate stem of Ntiri et al. (2016) is constituted of a peace of polymerizing vinyl chloride (PVC) pipe with dimensions of 5 cm in internal diameter and 30 cm of length. Each pipe was divided into two halves (to facilitate later on the opening of the pipe for the recording of alive larvae) and then tight together using masking tape. An end of the surrogate stem was sealed using parafilm and then tight with masking tape. From that end of the pipe, the whole surrogate stem was wrapped in the aluminum foil but with the other end opened and then attached using rubber band to avoid the outflow of the hot liquid medium when dispensed later into the stems. The stems were filled through the opening end with stemborers diet (Onyango and Ochieng'-Odero, 1994) as a common diet for either stemborers or fall armyworm (Sokame et al., 2020) up to half level, leaving about 300m³ free space in the pipe. The following day when the diet had solidified in the stems, three quarters of aluminum foil wrapping the pipes and masking tapes were removed from the open to close end direction of the pipe and kept the remaining to later avoid the contamination of the diet from the bottom of the surrogates in contact of the holding containers. The same experimental procedure of Ntiri et al. (2016) and Sokame et al. (2020) was used to measure the influence of larval density and duration of interactions on the outcomes of the interactions between FAW and the stemborers, B. fusca, S. calamistis and C. partellus.

Influence of the larval density

Larval density effects on survival and growth rates either in single- or multiple-species infestations of stemborers (*B. fusca*: Bf, *S. calamistis*: Sc and *C. partellus*: Cp) and fall armyworm (*S. frugiperda*: FAW) larvae was evaluated. During this experiment, the aforementioned surrogate stems were each infested with four (4), eight (8) or twelve (12) second instar larvae involving either single-species or multi-species combinations (Table 1) giving a total of 24 treatments, replicated 15 times each. Similar to Ntiri et al. (2017), for each species the wet mass of the tested group of larvae was assessed before infestation since a second instar larva is too small to determine confidently its individual mass.

After infestation, cotton wood was used to plug the open end of each surrogate stem tied with rubber band. The surrogate stems loaded were placed upright in an incubator of mark of "Sanyo MIR 554, Tokyo-Japan" at 25 °C, $70 \pm 10\%$ RH, and L12:D12 photoperiod. This temperature was shown to be optimum temperature for development of stemborer species insects (Khadioli et al., 2014a, 2014b). After fifteen (15) days, the same timing used by Sokame et al. (2020), the surrogate stems were opened for the number and wet mass of live larvae recovery of each species.

Influence of the duration of the interactions

This experiment was conducted to evaluate whether the duration of the interactions influences survival and growth rates of stemborers (B. fusca: Bf, S. calamistis: Sc and C. partellus: Cp) and fall armyworm (S. frugiperda: FAW) larvae in either singleor multiple-species infestations. Following the study of Sokame et al. (2020), the single-species treatments (considered as control experiments) consisted of the use of 8 s instar larvae of either C. partellus, B. fusca, S. calamistis or fall armyworm. The multispecies treatments consisted of infestating each artificial stem with 4 s instar larvae of each species in each following pairing: FAW+Bf, FAW+Sc, FAW+Cp and 2 s instar larvae of each species involved in this combination: FAW + Sc + Bf + Cp. Each treatment was replicated fifteen (15) times. The experiment

 Table 1
 Number of larvae used for each species in the single- and multiple-species combinations tested for each of the three densities of infestation

Densities	Single-species				Multi-species			
	Bf	Sc	Ср	FAW	FAW+Bf	FAW + Sc	FAW + Cp	FAW + Bf + Sc + Cp
4 larvae	4	4	4	4	2+2	2+2	2+2	1+1+1+1
8 larvae	8	8	8	8	4+4	4+4	4+4	2 + 2 + 2 + 2
12 larvae	12	12	12	12	6+6	6+6	6+6	3+3+3+3

FAW = S. frugiperda, Bf = Busseola fusca, Sc = Sesamia calamistis, Cp = Chilo partellus

was conducted in an incubator with the same conditions as for larval density experiments. According to the duration, the experiment was terminated, and the pipes were opened 5, 10, 15 or 20 days after the infestation and the number of larvae alive and their wet mass were recorded in each artificial stem.

Data analysis

The response variables calculated as interaction outcomes were survival and relative growth rate (RGR). The survival rate was evaluated as the number of larvae alive at the end of the experiment and expressed as percent of initial number of larvae inoculated. Survival data were analysed using a generalised linear model (GLM) with a binomial error distribution due to the binary nature of this parameter (survival *vs.* mortality) (Warton & Hui, 2011). Odds ratios (OR) with a 95% confidence interval (95% CI) were calculated for each treatment from the GLM results obtained. The RGR for each species was calculated using the following equation (Ojeda-Avila et al., 2003):

$RGR = \frac{Mass \ per \ surviving \ larva - Initial \ mass \ per \ larva}{Number \ of \ days \ after \ infestation}$

RGR for a group of species was calculated as the sum of RGRs of each species in that community. RGRs of treatments were analyzed via analysis of variance (ANOVA) because RGR data are continuous data and they were first tested for normality of their distribuition using Shapiro–Wilk test and for homogeneity of variance using Bartlett test. The ANOVA was performed by constructing a general linear model with the *lm* function at 5% of level of significance. Significant differences were separated using Tukey's multiple comparisons tests performed using the R package "Ismeans" (Lenth, 2016) with *p* value adjustment method = false discovery rate (FDR) as addressed by Verhoeven et al. (2005). All analyses were performed with R software version 3.5.1 (R Core Team, 2018).

Results

Intraspecific interaction of fall armyworm and stemborers at different densities

For each species, the survival rate decreased significantly when the larval density increased (Fig. 1A, Supplementary Table S1). Between species, FAW had the lowest survival rate as compared to stemborer species among each density (Fig. 1A, Supplementary Table S1). Likewise, the RGR of each species decreased significantly when the larval density increased and the FAW exhibited the lowest RGR as compared to those of stemborer species among each density (Fig. 1B, Supplementary Table S2).

Interspecific interaction between fall armyworm and stemborers at different densities

In two species combinations, FAW had higher survival than that of *B. fusca* at all densities (Fig. 2A, Supplementary Table S3) and dominated *S. calamistis* only at 8 larval density (Fig. 2B, Supplementary Table S3) while the survival of *C. partellus* was higher than that of FAW at all densities (Fig. 2C, Supplementary Table S3). In four species combination, *C. partellus* had higher survival than those of other species at all densities (Fig. 2D, Supplementary Table S3).

In two species combinations, the RGR of FAW was higher than that of *B. fusca* at 4 and 8 larvae densities (Fig. 3A, Supplementary Table S4) and higher than that of *S. calamistis* at 4 larvae density (Fig. 3B, Supplementary Table S4) while *C. partellus* had the higher RGR than that of FAW only at 12 larvae density (Fig. 3C, Supplementary Table S4). In four species combination, the RGR of *C. partellus* was lower than those of other species at 4 larvae density while it was reversed at 8 and 12 larvae densities (Fig. 3D, Supplementary Table S4).

Comparison of survival and RGR between single species and communities at different densities

The survival rates of FAW under single-species were no significantly different to the survival rates of FAW under multi-species combinations at all densities (Fig. 4A, Supplementary Table S5). In contrast, except the comparison of Sc vs FAW + Sc, the single species survival rates of stemborer were

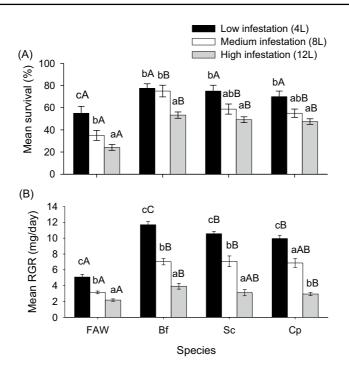


Fig. 1 Mean (\pm SE, n=15) survival (%) (A) and relative growth rate (RGR: mg/day) (B) of single species conditions of fall armyworm (FAW), *Busseola fusca* (Bf), *Sesamia calamistis* (Sc) and *Chilo partellus* (Cp) at three different larval densities (4, 8 or 12 larvae). Survival data were analyzed using generalized linear model (GLM) with binomial distribution while RGRs were analyzed via analysis of variance (ANOVA) after

contracting general linear model with the lm function at 5% of level of significance. Means were separated using Tukey's multiple comparisons test with Ismeans R package and those with different letters were significantly different. Small letters were used to compare means between densities for each species and capital letters to compare means between species for each density

significantly higher than those of their multi-species combination counterparts with FAW (Fig. 4A, Supplementary Table S5).

The RGR of FAW larvae under single-species condition was significantly lower than the FAW larvae under multi-species combinations at all densities, except for FAW+Bf+Sc+Cp combination at 4 larvae density (Fig. 4B, Supplementary Table S6). For stemborer species, at 4 larvae density, no significant difference was revealed between the RGRs of singlespecies as compared to two species combinations with FAW (Fig. 4B, Supplementary Table S6). However, at 8 larvae density, there was no difference between RGR of stemborer single-species and those of their multi-species combination counterparts with FAW while at 12 larvae density, the RGRs of each stemborer species under single-species conditions were significantly higher than those of their multi-species combination counterparts with FAW (Fig. 4B, Supplementary Table S6).

Intraspecific interaction of fall armyworm and stemborers at different durations of infestation

For all the four species, survival of all the four species tended to decrease with the duration of infestation. This was less pronounced for *C. partellus* (Fig. 5A, Supplementary Table S7). In contrast, the RGR tended to increase with the duration of infestation and then decreased at the highest duration of infestation (20 days) (Fig. 5B, Supplementary Table S8).

Interspecific interactions between fall armyworm and stemborers at different durations of infestation

In pairing species combinations, FAW survived better than either *B. fusca* or *S. calamistis* at 15

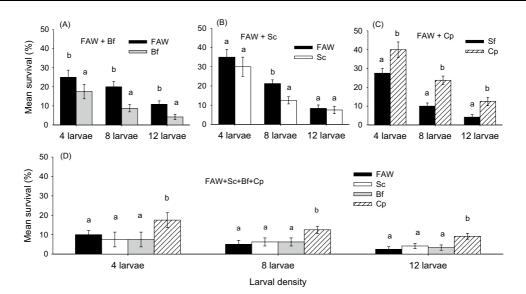


Fig. 2 Mean (\pm SE, n=15) of survival (%) of fall armyworm (FAW), *Busseola fusca* (Bf), *Sesamia calamistis* (Sc) and *Chilo partellus* (Cp) in (A-C) two- and (D) four-species combinations at three different larval densities (4, 8 or 12 larvae) in artificial stem and media. Data were analyzed using gener-

and 20 days after infestation (Fig. 6A&B, Supplementary Table S9) while *C. partellus* had higher survival than that of FAW at all durations of infestation (Fig. 6C, Supplementary Table S9). In four species combination, only *C. partellus* had higher survival at 10, 15 and 20 days of infestation (Fig. 6D, Supplementary Table S1).

In pairing species combinations, the RGR of FAW was higher than that of *B. fusca*, at 5 days and 15 days after infestation (Fig. 7A, Supplementary Table S10), while it was higher than that of *C. partellus* only at 5 days of infestation (Fig. 7C, Supplementary Table S10). No significant difference was revealed in FAW+Sc combination (Fig. 7B, Supplementary Table S10). In four species combination, *C. partellus* had the highest RGR than those of other species at 15 days of infestation while the RGR was significantly higher for all stemborer species than that of FAW at 20 days of infestation (Fig. 7D, Supplementary Table S10).

alized linear model (GLM) with binomial distribution. Means were separated using Tukey's multiple comparisons test with lsmeans R package and those with different letters were significantly different

Comparison of survival and RGR between single species and communities at different durations of infestation

Although the survival rates of FAW were significantly lower as compared to the survivals of stemborers under single-species conditions, they were similar to those registered under multi-species combinations regardless of the duration of infestation (Fig. 8A, Supplementary Table S11). In contrast, the RGRs of FAW tended to increase from single-species to multiple-species conditions regardless of the duration of infestation (Fig. 8B, Supplementary Table S12).

Discussion

Similar to Ntiri et al. (2017), our results indicated that direct competition in the form of interference competition characterized also the interactions between FAW and a community of maize stemborers using the same resource. Although interference competition occurs when one or two competing species feed on the same resource (Denno et al., 1995; Duyck et al., 2004; Schoener, 1983), in our case, as highlighted by Sokame et al. (2020), the FAW is occupying a

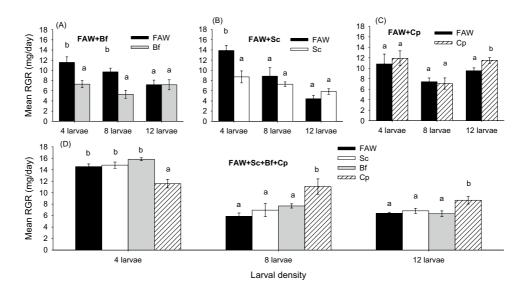


Fig. 3 Mean (\pm SE, n=15) of relative growth rate (RGR: mg/day) of fall armyworm (FAW), *Busseola fusca* (Bf), *Sesamia calamistis* (Sc) and *Chilo partellus* (Cp) in (A-C) two- and (D) four-species combinations at three different larval densities (4, 8 or 12 larvae) in artificial stem and media. Data were analyzed using analysis of variance (ANOVA)

different niche than maize stemborers. For FAW larvae, foliar and corn feeders but not feeding inside the plant stems, remained generally on the surface whereas borer larvae penetrated the diet, where after the direct competition ended between FAW and stemborer larvae. However, under higher density with a limited resource, the species might expand and then overlap their niches and then are faced with challenges in food acquisition and simultaneous allocation of derived limited nutrient to necessary life-history traits such as survival, growth, and reproduction.

Under intraspecific interactions, with the same species sharing the same niche the larval survival and RGR of either FAW or stemborers were higher at low larval density and decreased with increase larval density, and FAW exhibited the lower values. Densitydependent intraspecific competitions is well reported in the literature on Lepidoptera for which increased density generally decrease the insect's survival and growth (Van Hamburg, 1980; Van Hamburg and Hassel, 1984; Teng and Apperson, 2000; Coulson et al., 2000; Agrew et al., 2002; Gibbs et al., 2004; Fantinou et al., 2008; Ntiri et al., 2017). Delong et al. (2014) reported an inverse relationship between population density and metabolic rate of species. On the other

after contracting general linear model with the *lm* function at 5% of level of significance. Means were separated using Tukey's multiple comparisons test with lsmeans R package and those with different letters were significantly different

hand, the lower survival and RGR with increased larval density for FAW, might be also due to the cannibalistic behaviour of FAW as already reported from field observations (Sarmento et al., 2002; Farias et al., 2001; Chapman et al., 2000; Da Silva, 1999) as well as under laboratory conditions (Bentivenha et al., 2017; Da Silva and Parra, 2013; De Polanía et al., 2009; Goussain et al., 2002; Chapman et al., 1999a, 1999b) which led to a stronger cannibalism for FAW when the larval density increase.

Under interspecific interactions, *C. partellus* dominate the other species in survival and RGR at all densities when significant, while the competitions between FAW and other noctuids are less and sporadic across the densities. These results confirm the asymmetry of interspecific competition outcomes in phytophagous insects (Denno et al., 1995; Inbar, 1995; Kaplan and Denno, 2007). Asymmetrical competition between noctuids, *B. fusca* and *S. calamistis* and the crambid, *C. partellus* has already been reported by Ntiri et al. (2016, 2017) and between FAW and stemborers by Sokame et al. (2020). The dominance of *C. partellus* in interactions with the noctuid species at all densities indicates that it is a superior competitor in the use of resource. The reason

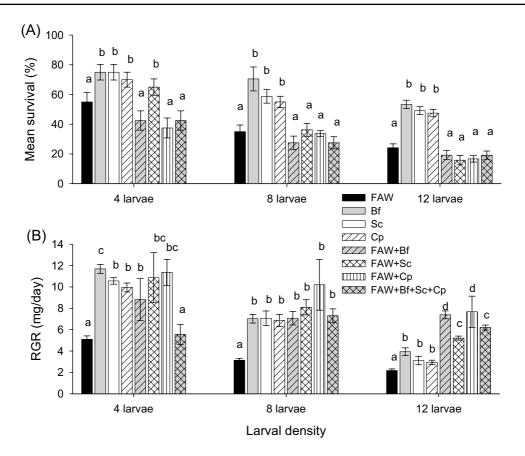


Fig. 4 Mean (\pm SE, n=15) survival (%) (A) and relative growth rate (RGR: mg/day) (B) of fall armyworm (FAW) with *Busseola fusca* (Bf), *Sesamia calamistis* (Sc) and *Chilo partellus* (Cp) in single-species conditions and in two- and four-species combinations at three different larval densities (4, 8 or 12 larvae). Survival data were analyzed using generalized lin-

ear model (GLM) with binomial distribution while RGRs were analyzed via analysis of variance (ANOVA) after contracting general linear model with the *lm* function at 5% of level of significance. Means were separated using Tukey's multiple comparisons test with lsmeans R package and those with different letters were significantly different

might be that *C. partellus* is not only a hardy species but also has a higher development rate than the noctuids (Khadioli et al., 2014a, 2014b). In addition, not surprisingly the results showed that at low density, interspecific competition between species is low and generally becomes stronger with increasing density as already reported in density-dependent population regulation (Flockhart et al., 2012; Underwood, 2010). Therefore, multiple infestations of cereal plants with low larval densities of each species at optimum conditions will very likely prolong their coexistence.

Concerning duration of competitions, this study showed that the intensity of intra- and inter-specific competition between FAW and the three stemborer species was plastic over a given time period. Although survival rates decreased with time, RGRs increased with time up till 15 days following infestation after which it declined in either intraspecific or interspecific combinations. This temporal plasticity of competition between FAW and stemborers could be as a result of the fluctuations in food resources quality and availability as utilisation increased with time (Ayabe et al., 2015; Wissinger, 1989; Blanckenhorn, 1998). Therefore, there was an increased need for food for development with time, as larvae moulted into next instars and developed to pupae. This has been reported within a community of lepidopteran stemborer species (Ntiri et al., 2017). At early

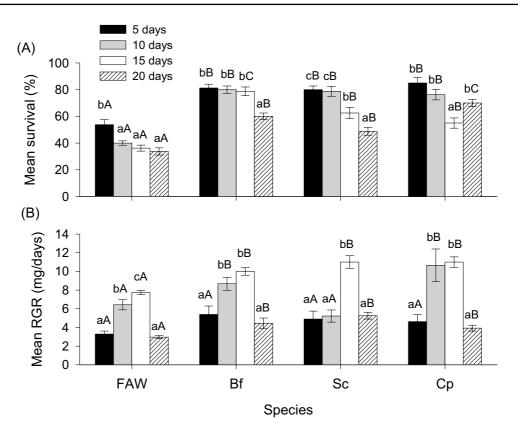


Fig. 5 Mean (\pm SE, n=15) survival (%) (A) and relative growth rate (RGR: mg/day) (B) of single species infestations of fall armyworm (FAW), *Busseola fusca* (Bf), *Sesamia calamistis* (Sc) and *Chilo partellus* (Cp) at four different durations of infestation. Survival data were analyzed using generalized linear model (GLM) with binomial distribution while RGRs were analyzed via analysis of variance (ANOVA) after

development stages, the size of larvae enabled high survival and probably resulted in less contact between individuals. However, as body size increased with time, the increasing requirement and consumption of food increased the intensity of competition, and RGR started decreasing (Werner and Gilliam, 1984; Ntiri et al., 2017). This could be one underlying influence of duration of interactions on competition outcomes. The trade-off between high larval RGR and low survival that was observed as competition progressed is a phenomenon already reported in other species (Nylin and Gotthard, 1998), and may be a response to specific nutrient needs to meet the increasing stressful competitive environment (Boggs, 2009). The time partitioning of the resource use appears also as a key

contracting general linear model with the lm function at 5% of level of significance. Means were separated using Tukey's multiple comparisons test with Ismeans R package and those with different letters were significantly different. Small letters were used to compare means between densities for each species and capital letters to compare means between species for each density

factor of the coexistence of these competing insect species.

In conclusion, this study showed that larval density and duration of interaction between larvae of FAW and stemborers, *B. fusca*, *C. partellus* and *S. calamistis*, that utilise the same resource have a significant influence on the intra-and interspecific interactions outcomes within and between the species. It showed that multiple infestations of cereal plants with low larval densities of each species at optimum conditions will very likely prolong their coexistence. The time partitioning of the resource use appears also as a key factor of the coexistence of these competing insect species.

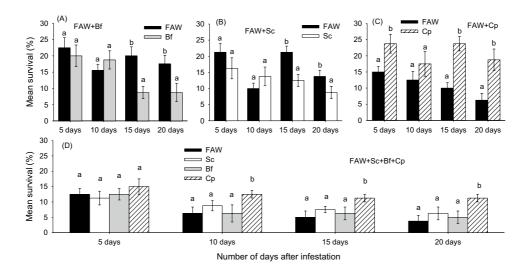


Fig. 6 Mean (± SE, n=15) of survival (%) of fall armyworm (FAW), Busseola fusca (Bf), Sesamia calamistis (Sc) and Chilo partellus (Cp) in (A-C) two- and (D) four-species combinations at four different durations of infestation. Data were analyzed using generalized linear model (GLM)

Acknowledgements The authors wish to thank the German Academic Exchange Service (DAAD) for funding the PhD fellowship under the grant number 91636630, and the University of Nairobi and icipe Capacity Building Program (ARPPIS) for hosting the PhD student. This research was funded by the 'Institut de Recherche pour le Développement' (IRD)-France through the IRD Collaborative Research project (grant number B4405B) and the integrated pest management strategy to counter the threat of invasive fall armyworm to food security in eastern Africa (FAW-IPM) (grant number DCI-FOOD/2017/) financed through the European Union. We also acknowledge the financial support for this research by the following organizations and agencies: the UK's Department for International Development (DFID), the Swedish International Development Cooperation Agency (SIDA), the Swiss Agency for Development and Cooperation (SDC), and the Kenyan Government. Thanks are also due to the stemborer rearing unit at the ARCUicipe, especially to Josphat Akhobe and John Buluma, for rearing and supplying insect larvae and artificial diets. Thanks also to Fritz Schulthess for his critical review of the manuscript and his English correction.

Declarations

Conflict of interest The authors declare that they have no conflicts of interest.

References

Agrew, P., Hide, M., Sidobre, C., & Michalakis, Y. (2002). A minimalist approach to the effects of density- dependent comparisons test with Ismeans R package and those with different letters were significantly different

with binomial distribution. Means were separated using Tukey's multiple

competition on insect life-history traits. *Ecological Ento-mology*, 27, 396–402.

- Ayabe, Y., Minoura, T., & Hijii, N. (2015). Plasticity in resource use by the leafminer moth *Phyllocnistis* Sp. in response to variations in host plant resources over space and time. *Journal of Forest Research*, 20, 213–221. https://doi.org/10.1007/s10310-014-0467-9
- Bentivenha, J. P., Montezano, D., Hunt, T. E., Baldin, E. L., Peterson, J. A., Victor, V., Pannuti, L. E., Velez, A. M., & Paula-Moraes, S. V. (2017). Intraguild interactions and behavior of *Spodoptera frugiperda* and *Helicoverpa* spp . on maize. *Pest Management Science*, 73, 2244–2251. https://doi.org/10.1002/ps.4595
- Blanckenhorn, W. U. (1998). Adaptive phenotypic plasticity in growth, development, and body size in the yellow dung fly. *Evolution*, 52, 1394–1407. https://doi.org/10.1111/j. 1558-5646.1998.tb02021.x
- Boggs, C. L. (2009). Understanding insect life histories and senescence through a resource allocation lens. *Functional Ecology*, 23, 27–37. https://doi.org/10.1111/j.1365-2435. 2009.01527.x
- Bystrom, P., & Garcia-berthou, E. (1999). Density dependent growth and size specific competitive interactions in young fish. *Oikos*, 86, 217–232.
- Calcagno, V., Mouquet, N., Jarne, P., & David, P. (2006). Coexistence in a metacommunity : the competition–colonization trade-off is not dead. *Ecology Letters*, 9, 897– 907. https://doi.org/10.1111/j.1461-0248.2006.00930.x
- Cameron, T. C., Wearing, H. J., Rohani, P., & Sait, S. M. (2007). Two-species asymmetric competition : effects of age structure on intra- and interspecific interactions. *Journal of Animal Ecology*, *76*, 83–93. https://doi.org/10. 1111/j.1365-2656.2006.01185.x

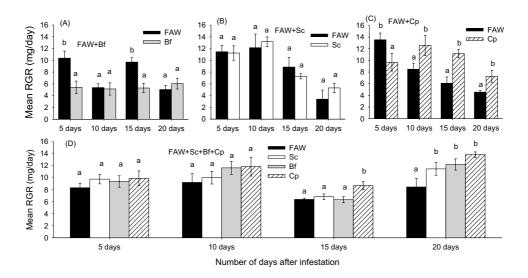


Fig. 7 Mean (\pm SE, n=15) of relative growth rate (RGR: mg/ day) of fall armyworm (FAW), *Busseola fusca* (Bf), *Sesamia calamistis* (Sc) and *Chilo partellus* (Cp) in (A-C) two- and (D) four-species combinations at four different durations of infestation. Data were analyzed using analysis of variance (ANOVA)

- Chapman, J. W., Williams, T., Escribanoc, A., Caballero, P., & Cave, R. D. (1999a). Fitness consequences of cannibalism in the fall armyworm, *Spodoptera frugiperda. Behavioral Ecology*, 10, 298–303.
- Chapman, J. W., Williams, T., Escribano, A., Caballero, P., Cave, R. D., & Goulson, D. (1999b). Age-related cannibalism and horizontal transmission of a nuclear polyhedrosis virus in larval *Spodoptera frugiperda*. *Ecological Entomology*, 24, 268–275.
- Chapman, J. W., Williams, T., Martínez, A. M., & Cisneros, J. (2000). Does cannibalism in Spodoptera frugiperda (Lepidoptera : Noctuidae) reduce the risk of predation ? Behavioural Ecology and Sociobiology, 48, 321–327. https://doi.org/10.1007/s002650000237
- Chesson, P. (2000). Mechanisms of maintenance of species diversity. Annual Review of Ecology and Systematics, 31, 343–366.
- Connell, J. H. (1983). On the prevalence and relative importance of interspecific competition: evidence from field experiments. *The American Naturalist*, 122, 661–696. https://doi.org/10.1086/284165
- Coulson, T., Milner-Gulland, E., & Clutton-Brock, T. (2000). The relative roles of density and climatic variation on population dynamics and fecundity rates in three contrasting ungulate species. *Proceedings of the Royal Society* of London Series B, 267, 1771–1779. https://doi.org/10. 1098/rspb.2000.1209
- Da Silva, M. (1999). Factors limiting the efficiency of insecticides to control Spodoptera frugiperda Smith in maize. *Ciência Rural*, 29, 383–387.
- Da Silva, C. S. B., & Parra, J. R. P. (2013). New method for rearing *Spodoptera frugiperda* in laboratory shows that larval cannibalism is not obligatory. *Revista Brasileira*

after contracting general linear model with the *lm* function at 5% of level of significance. Means were separated using Tukey's multiple comparisons test with Ismeans R package and those with different letters were significantly different

de Entomologia, 57, 347–349. https://doi.org/10.1590/ S0085-56262013005000029

- De Polanía, I. Z., Maldonado, H. A., Cruz, R. M., & Sánchez, J. D. (2009). Spodoptera frugiperda: response of different populations to the Cry1Ab toxin. Revista Colombiana de Entomología, 35, 34–41.
- Delong, J. P., Hanley, T. C., & Vasseur, D. A. (2014). Competition and the density dependence of metabolic rates. *Journal of Animal Ecology*, 83, 51–58. https://doi.org/10.1111/ 1365-2656.12065
- Denno, R. F., Mcclure, M. S., & Ott, J. R. (1995). Interspecific interactions in phytophagous insects: Competition Reexamined and Resurrected. Annual Review of Entomology, 40, 297–331 Retrieved from http://jimott.wp. txstate.edu/files/2013/05/1995-Denno-at-al.pdf
- Duyck, P. F., David, P., & Quilici, S. (2004). A review of relationships between interspecific competition and invasions in fruit flies (Diptera: Tephritidae). *Ecological Entomology*, 29, 511–520. https://doi.org/10.1111/j. 0307-6946.2004.00638.x
- Fantinou, A. A., Perdikis, D. C., & Stamogiannis, N. (2008). Effect of larval crowding on the life history traits of Sesamia nonagrioides (Lepidoptera : Noctuidae). European Journal of Entomology, 105, 625–630. https://doi.org/ 10.14411/eje.2008.084
- Farias, S. P. R., Barbosa, J. C., & Busoli, A. C. (2001). Sequencial sampling based on taylor's power law for the survey of *Spodoptera frugiperda* for the corn crop. *Scientia Agricola*, 58, 395–399.
- Flockhart, D. T., Martin, T. G., & Norris, D. R. (2012). Experimental examination of intraspecific densitydependent competition during the breeding period in

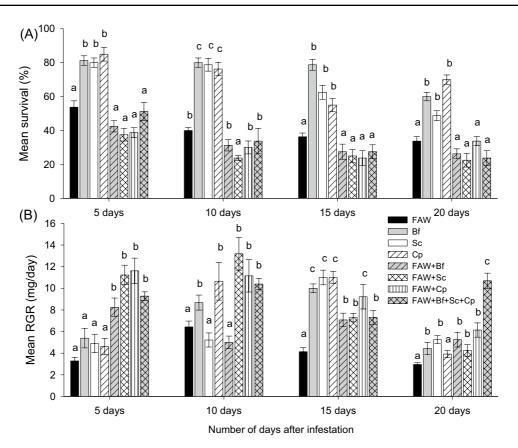


Fig. 8 Mean (\pm SE, n=15) survival (%) (A) and relative growth rate (RGR: mg/day) (B) of fall armyworm (FAW), *Busseola fusca* (Bf), *Sesamia calamistis* (Sc) and *Chilo partellus* (Cp) in single species conditions and in two- and four-species combinations at four different durations of infestation. Survival data were analyzed using generalized linear model (GLM) with

monarch butterflies (*Danaus plexippus*). *PLoS One*, 7, e45080. https://doi.org/10.1371/journal.pone.0045080

- Fordyce, J. A. (2006). The evolutionary consequences of ecological interactions mediated through phenotypic plasticity. *The Journal of Experimental Biology*, 209, 2377–2383. https://doi.org/10.1242/jeb.02271
- Gibbs, M., Lace, L. A., Jones, M. J., & Moore, A. J. (2004). Intraspecific competition in the speckled wood butterfly *Pararge aegeria* : Effect of rearing density and gender on larval life history. *Journal of Insect Science*, 4, 16.
- Goergen, G., Kumar, P. L., Sankung, S. B., Togola, A., & Tamò, M. (2016). First report of outbreaks of the fall armyworm *Spodoptera frugiperda* (J E Smith) (Lepidoptera, Noctuidae), a new alien invasive pest in West and Central Africa. *PLoS One*, 11, e0165632.
- Goussain, M. M., Moraes, J. C., Carvalho, J. G., Nogueira, N. L., & Rossi, E. M. L. (2002). Effect of silicon application on corn plants upon the biological development of the fall Armyworm Spodoptera frugiperda (J.E.

binomial distribution while RGRs were analyzed via analysis of variance (ANOVA) after contracting general linear model with the *lm* function at 5% of level of significance. Means were separated using Tukey's multiple comparisons test with lsmeans R package and those with different letters were significantly different

Smith) (Lepidoptera: Noctuidae). *Neotropical Entomology*, *31*, 305–310.

- Gurevitch, J., Morrow, L. L., Wallace, A., & Walsh, J. S. (1992). A Meta-analysis of competition in field experiments. *The American Naturalist*, 140, 539–572.
- Hailu, G., Niassy, S., Bässler, T., Ochatum, N., Studer, C., Salifu, D., Agbodzavu, M. K., Khan, Z. R., Midega, C., & Subramanian, S. (2021). Could fall armyworm, *Spodoptera frugiperda* (J. E. Smith) invasion in Africa contribute to the displacement of cereal stemborers in maize and sorghum cropping systems. *International Journal of Tropical Insect Science*, 41, 1753–1762. https://doi.org/10.1007/ s42690-020-00381-8
- Hemphill, N. (1991). Disturbance and variation in competition between two stream insects. *Ecology*, 72, 864–872.
- Inbar, M. (1995). Interspecific competition among phloemfeeding insects mediated by induced host-plant sinksi. *Ecology*, 76, 1506–1515.
- Kaplan, I., & Denno, R. F. (2007). Interspecific interactions in phytophagous insects revisited: A quantitative assessment

of competition theory. *Ecology Letters*, *10*, 977–994. https://doi.org/10.1111/j.1461-0248.2007.01093.x

- Kfir, R. (1997). Competitive displacement of Busseola fusca (Lepidoptera: Noctuidae) by *Chilo partellus* (Lepidoptera: Pyralidae). Annals of the Entomological Society of America, 90, 619–624. https://doi.org/10.1093/aesa/90.5.619
- Kfir, R., Overholt, W. A., Khan, Z. R., & Polaszek, A. (2002). Biology and management of economicaly important lepidopteran cereal stem borers in Africa. *Annual Review of Entomology*, 47, 701–731. https://doi.org/10.1146/annur ev.ento.47.091201.145254
- Khadioli, N., Tonnang, Z. E. H., Muchugu, E., Ong'amo, G., Achia, T., Kipchirchir, I., Kroschel, J., & Le Ru, B. (2014a). Effect of temperature on the phenology of *Chilo partellus* (Swinhoe) (Lepidoptera, Crambidae); simulation and visualization of the potential future distribution of *C*. *partellus* in Africa under warmer temperatures through the development of life-table. *Bulletin of Entomological Research*, 104, 809–822. https://doi.org/10.1017/ S0007485314000601
- Khadioli, N., Tonnang, Z. E. H., Ong'mo, G., Achia, T., Kipchirchir, I., Kroschel, J., & Le Ru, B. (2014b). Effect of temperature on the life history parameters of noctuid lepidopteran stem borers, *Busseola fusca* and *Sesamia* calamistis. Annals of Applied Biology, 165, 373–386. https://doi.org/10.1111/aab.12157
- King, E. G., & Roff, D. A. (2010). Modeling the evolution of phenotypic plasticity in resource allocation in wingdimorphic insects. *The American Naturalist*, 175, 702– 716. https://doi.org/10.1086/652434
- Krüger, W., van den Berg, J., & van Hamburg, H. (2008). The relative abundance of maize stem borers and their parasitoids at the Tshiombo irrigation scheme in Venda, South Africa. South African Journal of Plant and Soil, 25, 144– 151. https://doi.org/10.1080/02571862.2008.10639910
- Leisnham, S. A., & Juliano, P. T. (2009). Spatial and temporal patterns of coexistence between competing Aedes mosquitoes in urban Florida. *Oecologia*, 160, 343–352. https:// doi.org/10.1007/s00442-009-1305-1
- Lenth, R. V. (2016). Least-Squares Means : The R Package Ismeans. Journal of Statistical Software, 69, 1–33.
- Miner, B. G., Sultan, S. E., Morgan, S. G., Padilla, D. K., & Relyea, R. A. (2005). Ecological consequences of phenotypic plasticity. *Trends in Ecology & Evolution*, 20, 685– 692. https://doi.org/10.1016/j.tree.2005.08.002
- Muriu, S. M., Coulson, T., Mbogo, C. M., & Godfray, H. C. J. (2013). Larval density dependence in *Anopheles gambiae* s. s., the major African vector of malaria. *Journal of Animal Ecology*, 82, 166–174. https://doi.org/10.1111/1365-2656.12002
- Ntiri, E. S., Calatayud, P. A., Van Den Berg, J., Schulthess, F., & Le Ru, B. P. (2016). Influence of temperature on intra- And interspecific resource utilization within a community of lepidopteran maize stemborers. *PLoS One*, 11, e148735. https://doi.org/10.1371/journal.pone.0148735
- Ntiri, E. S., Calatayud, P. A., Van den Berg, J., & Le Ru, B. P. (2017). Density dependence and temporal plasticity of competitive interactions during utilisation of resources by a community of lepidopteran stemborer species. *Entomologia Experimentalis et Applicata*, 162, 272–283. https:// doi.org/10.1111/eea.12514

- Nylin, S., & Gotthard, K. (1998). Plasticity in Life-History Traits. Annual Review of Entomology, 43, 63–83. https:// doi.org/10.1146/annurev.ento.43.1.63
- Ojeda-Avila, T., Woods, H. A., & Raguso, R. A. (2003). Effects of dietary variation on growth, composition, and maturation of *Manduca sexta* (Sphingidae : Lepidoptera). *Journal of Insect Physiology*, 49, 293–306. https://doi.org/10. 1016/S0022-1910(03)00003-9
- Ong'amo, G., Le Rü, B., Dupas, S., Moyal, P., Calatayud, P.-A., & Silvain, J.-F. (2006). Distribution, pest status and agro-climatic preferences of lepidopteran stem borers of maize in Kenya. Annales de La Société Entomologique de France (N.S.), 42, 171–177. https://doi.org/10.1080/00379 271.2006.10700620
- Onyango, F. O., & Ochieng'-Odero, J. E. R. (1994). Continuous rearing of the maize stem borer *Busseola fusca* on an artificial diet. *Entomologia Experimentalis et Applicata*, 73, 139–144.
- R Core Team. (2018). R: A language and environment for statistical computing. R Foundation for Statistical Computing Retrieved from https://www.R-project.org/
- Rebe, M., van den Berg, J., & Mcgeoch, M. A. (2004). Colonization of cultivated and indigenous graminaceous host plants by *Busseola fusca* (Fuller) (Lepidoptera: Noctuidae) and *Chilo partellus* (Swinhoe) (Lepidoptera: Crambidae) under field conditions. *African Entomology*, 12, 187–199.
- Rwomushana, I., Bateman, M., Beale, T., Beseh, P., Cameron, K., Chiluba, M., Clottey, V., Davis, T., Day, R., Early, R., Godwin, J., Gonzalez-Moreno, P., Kansiime, M., Kenis, M., Makale, F., Mugambi, I., Murphy, S., Nunda, W., Phiri, N., et al. (2018). Fall armyworm: Impacts and implications for Africa. In *Evidence Note Update, October 2018*. CABI.
- Sarmento, R. D. A., Aguiar, D. S. W. R., Aguiar, R. D. A. S. d. S., Viera, S. M. J., de Oliveira, H. G., & Holtz, A. M. (2002). Biology review, occurence and control of *Spodop*tera frugiperda Smith (Lepidoptera: Noctuidae) in corn in Brazil. *Bioscience Journal*, 18, 41–48.
- Schoener, T. W. (1983). Field experiments on interspecific competition. *The American Naturalist*, 122, 240–285. https://doi.org/10.1086/284133
- Seshu Reddy, K. V. (1998). Maize and sorghum: East Africa. In A. Polaszek (Ed.), African cereal stem borers: economic importance, taxonomy, natural enemies and control. CAB International. Wallingford.
- Sisay, B., Simiyu, J., Malusi, P., Likhayo, P., Mendesil, E., Elibariki, N., Wakgar, M., Ayalew, G., & Tefera, T. (2018). First report of the fall armyworm, *Spodoptera frugiperda* (Lepidoptera: Noctuidae), natural enemies from Africa. *Journal of Applied Entomology*, 142, 800–804. https://doi. org/10.1111/jen.12534
- Sokame, B. M., Rebaudo, F., Malusi, P., Subramanian, S., Kilalo, D. C., Juma, G., & Calatayud, P.-A. (2020). Influence of temperature on the interaction for resource utilization between Fall Armyworm, *Spodoptera frugiperda* (Lepidoptera : Noctuidae), and a community of lepidopteran maize stemborers larvae. *Insects*, 11, 73.
- Sokame, B. M., Musyoka, B., Obonyo, J., Rebaudo, F., Abdelrahman, E. M., Subramanian, S., Kilalo, D. C., Juma, G., & Calatayud, P.-A. (2021). Impact of an exotic invasive

pest, *Spodoptera frugiperda* (Lepidoptera : Noctuidae), on resident communities of pest and natural enemies in maize fields in Kenya. *Agronomy*, *11*, 1074. https://doi.org/10. 3390/agronomy11061074

- Svensson, E., Sinervo, B., & Comendant, T. (2001). Densitydependent competition and selection on immune function in genetic lizard morphs. *Proceedings of the National Academy of Sciences of the USA*, 98, 12561–12565.
- Tardy, O., Masse, A., Pelletier, F., Mainguy, J., & Fortin, D. (2014). Density-dependent functional responses in habitat selection by two hosts of the raccoon rabies virus variant. *Ecosphere*, 5, 132. https://doi.org/10.1890/ES14-00197.1
- Tefera, T. (2004). Lepidopterous stem borers of sorghum and their natural enemies in eastern Ethiopia. *Tropical Science*, 44, 128–130. https://doi.org/10.1002/ts.153
- Teng, H., & Apperson, C. S. (2000). Development and survival of immature Aedes albopictus and Aedes triseriatus (Diptera : Culicidae) in the laboratory : Effects of density, food and competition on response to temperature. Journal of Medical Entomology, 37, 40–52. https://doi.org/10. 1603/0022-2585-37.1.40
- Tilman, D. (1982). Resource competition and community structure. *Monogr. Pop. Biol, 17* Princeton University Press, Princeton, N.J. 296p.
- Underwood, N. (2010). Density dependence in insect performance within individual plants : Induced resistance to *Spodoptera exigua* in tomato. *Oikos*, 119, 1993–1999. https://doi.org/10.1111/j.1600-0706.2010.18578.x
- Van den Berg, J., Van Rensburg, J. B. J., & Pringle, K. L. (1991). Comparative injuriousness of *Busseola fusca*

(Lepidoptera: Noctuidae) and *Chilo partellus* (Lepidoptera: Pyralidae) on grain sorghum. *Bulletin of Entomological Research*, *81*, 137–142. https://doi.org/10.1017/S0007 485300051191

- Van Hamburg, H. (1980). The grain-sorghum stalk-borer, *Chilo partellus* (Swinhoe) (Lepidoptera: Pyralidae): survival and location of larvae at different infestation levels in plants of different ages. *Journal of the Entomological Society of Southern Africa, 43*, 71–76.
- Van Hamburg, H., & Hassel, M. (1984). Density dependence and the augmentative release of egg parasitoids against graminaceous stalkborers. *Ecological Entomology*, 9, 101–108.
- Verhoeven, K. J. F., Simonsen, K. L., & McIntyre, L. M. (2005). Implementing false discovery rate control: Increasing your power. *Oikos*, 108, 643–647.
- Werner, E. E., & Gilliam, J. F. (1984). The ontogenetic niche and species interactions in size-structured populations. *Annual Review of Ecology and Systematics*, 15, 393–425. https://doi.org/10.1146/annurev.es.15.110184.002141
- Wissinger, S. A. (1989). Seasonal variation in the intensity of competition and predation among dragonfly larvae. *Ecology*, 70, 1017–1027. https://doi.org/10.2307/1941370

Publisher's note Springer Nature remains neutral with regard to jurisdictional claims in published maps and institutional affiliations.